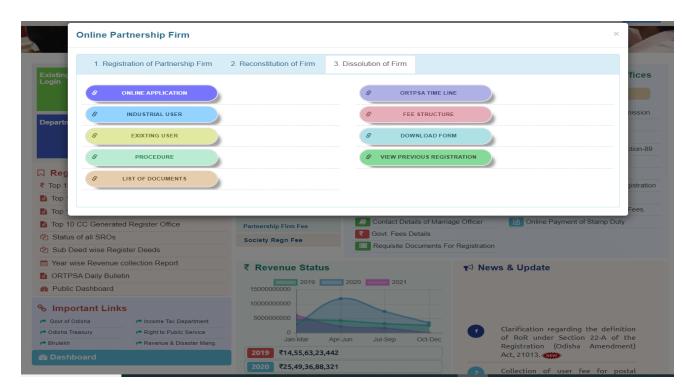
Online Application for Dissolution of Partnership firm:

- 1. User Login: https://www.igrodisha.gov.in/
- 2. Then click on Online Partnership Firm.



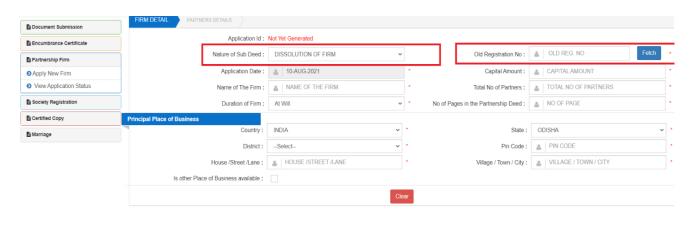
3. The Following Pup-up screen will be displayed after clicking on Online Partnership Firm. Then click on Online Application Link under Dissolution of firm for Dissolution.



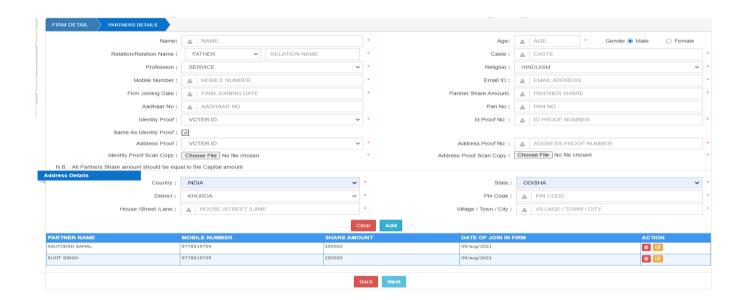
4. After Clicking on Online Application link the following screen will be displayed, where the applicant will submit the new login details for Partnership Firm Registration



5. After successful registration, the applicant will be redirected to the following screen to enter the Firm Registration application details, where the option for Apply New Firm will be displayed under Partnership Firm. For Reconstitution of Partnership Firm, the applicant needs to select the Nature of Sub deed and put the old registration number and click on Fetch button as highlighted in below Screen. After clicking on fetch button, the old registration details will be fetched and new application ID will be generated.



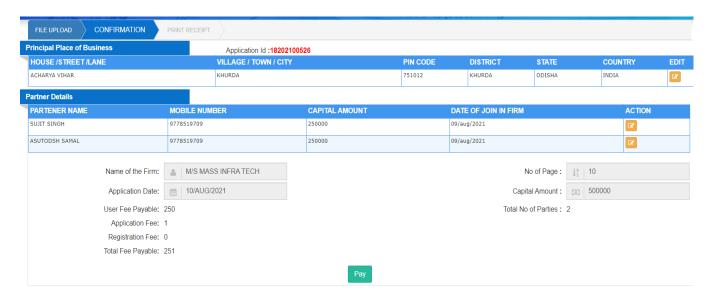
6. After clicking on next button existing Partner details will be shown. Then click on next button.



7. Then the user needs to upload the required supportive Documents.



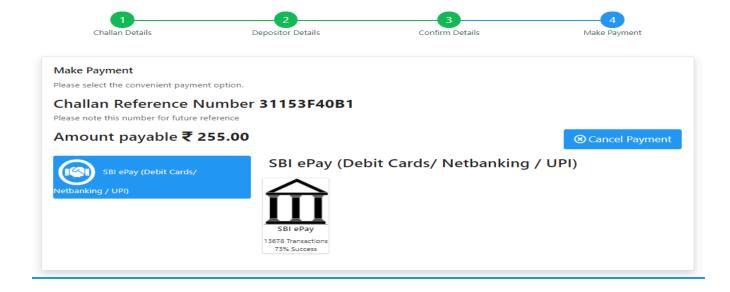
8. Then it will automatically calculate and show the total amount to be paid to avail the service.



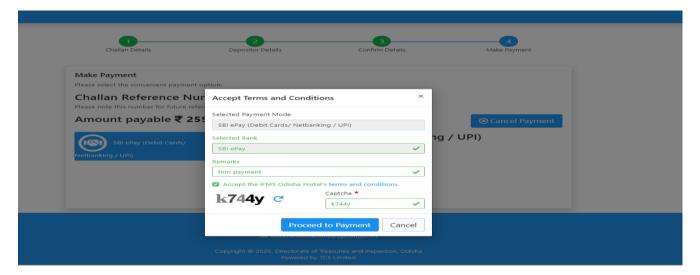
9. The applicant will click on the "Pay Now" button to proceed for payment; it will redirect to the Treasury Payment Gateway.

Challan Details		Depositor Details	i	Confirm Details		ls	Make Payment	
Confirm Details ③	etails before proce	eding to payment						
Challan Purpose	•							
Head of Account	Purpose			Amount	Challan N	umber	Challa	n Date
1475-00-200-0135- 02001-000	RegFee			3.00				
0030-03-104-0135- 01053-000	GovtFee			43.50				
1475-00-200-0094- 02001-000	ApplicationFe	е		2.00				
Agency Share Det Agency Identifier	ails	Description						Agency amou
0000-00-000-0000-00000	Terracis Tech	Terracis Technologies Ltd					203.00	
0000-00-000-0000-0000-002		TDS						3.50
1093411926 1820210		nal Information 1 210800742 nal Information 5	742				Additional In	formation 3
Depositor Details					_		<i>a.</i> .	
Depositor Name M/S MASS INFRA TECH		Address Line1 ACHARYA VIHAR		Address Line2		State		
		WIA VIIIAK					ODISTIA	
District		Pin		Phone Number		Email		
KHURDA 754006		06	750		7504963466			
Total Amount								
			255.00					
Depositor Identification Identification Type			ID number					
ID description								
₽revious Nex	t ~							

10. Then applicant will choose the payment option as SBI ePay.



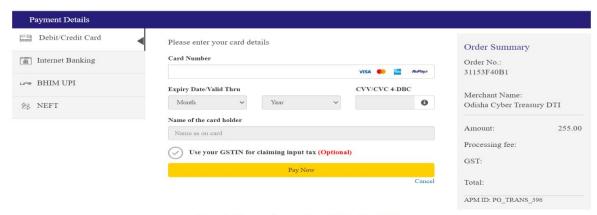
11. After that validating the captcha and proceed to payment option.



12. Then choose the Payment option and pay the required fee.



only at contact-based points of usage [viz. ATM's and Point of Sale (POS) devices] within India. For card not present (Domestic and International) transactions Card holder has to enable the card for s



You can check the transaction status using the following link - Click Here

13. After successful payment the application will automatically redirect to www.igrodisha.gov.in site and money receipt will be generated.



Firm Registration Money Receipt

Application No : 1820210800742

Date of Application : 09-AUG-2021

Name Of The Firm : M/S MASS INFRA TECH

Fees Paid (User Fee) : 255

Bank Tansaction No : 31153F4493

Challan Transaction No : 3535796598426

Bank Tansaction Date : 09-AUG-2021

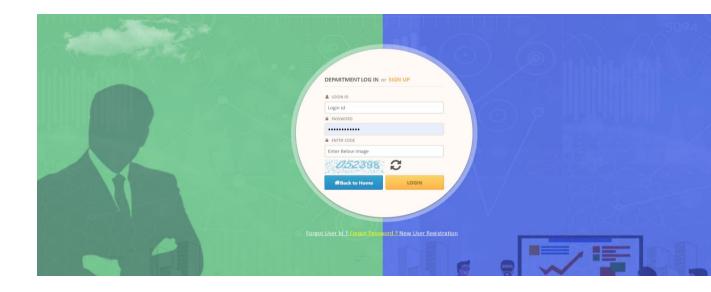
Bank Transaction Status : Payment Successful.

Proceed

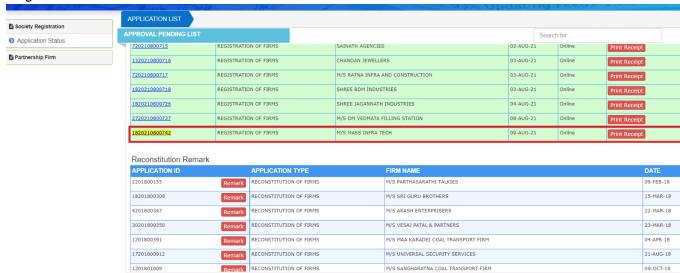
Print

14. Once the application is applied online, it will come to the respective Dealing Officer Home Page for first level verification. Dealing officer can login in the "Department Login" Option in the Home Page.

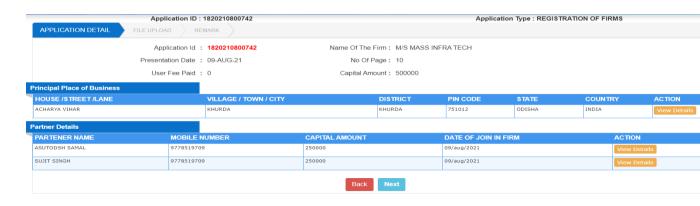




15. The respective Dealing Officer can view the online application for Partnership Firm Registration



16. The respective Dealing Officer verifies the details of the application by downloading the supportive documents uploaded by the applicant. In case of any query raised, the same shall be put in the remarks column and forwarded to the 2nd level of verification i.e. Section officer.



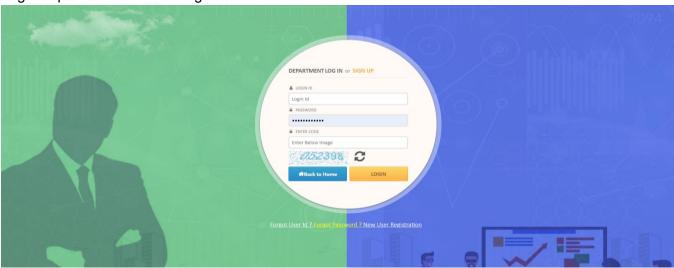
FILE UPLOAD	CONFIRMATION	PRINT RECEIPT	\rangle		
* Application in prescribed format				Choose File No file chosen	View
* Photo copy of Registered partnership deed attested by Gazetted Officer / Notary Public			er / Notary Public	Choose File No file chosen	View
* All documents as per Business activity Proposed in the Firm				Choose File No file chosen	View
Paper Publication Notice (for Reconstitution)				Choose File No file chosen	View

Back Next

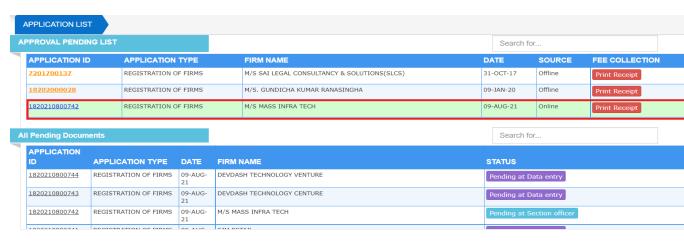
VERIFY CHECKLIST Name of the firm at 1st, 3rd & 6th Line in the application form as well as in the Partnership Deed should be correctly mentione. Yes O No Name of the partner at the 2nd line in the application form should be correctly mentioned. O No Yes rincipal Place of business should be correctly mentioned in the application form as well as in the Partnership Deed. O No Yes 4 Other Place of Business should be correctly mentioned in the application form as well as in the Partnership Deed. Yes O No O No Yes Date of Joining of the partners should be greater than the date of Execution of the Partnership Deed. Yes O No Provision of duration in the application form and in the partnership Deed Yes O No Total Duration of the mentioned in the application form and Partnership Deed. O No Yes Full signature of all the partners or their authorized agent in the application form Yes O No O No 10 Signatures of the partners in the Form of Verification/ Each Page of Deed/Back side of the Stamp Pape. Yes Signature of each partner in the form of verification indicating his/her name Father/Husband's Name/Age and Religion. O No 11 Yes 12 The full Signature of witness in the form of verification can be a Gazetted Officer OR Advocate / Notary OR Honorary Magistrate of Registration Accountant with his Seal of Official Address Yes O No 13 Proof of requisite fee of registration in the proper Head of Account and Original Treasury Challan to be submitted Yes O No The Original Partnership Deed should be executed on Non-Judicial Stamp Papers of RS 200/- (Rupees Two Hundred) O No 14 Yes 15 The date of Execution mentioned in the Partnership Deed must be prior to the date of purchase of Non-Judicial Stamp Paper Yes O No 16 The Objective of the Business should be specifically & clearly mentioned in the Partnership Deed O No Yes Signatures of all the Partners should be captured in the Partnership Deed in presence of the witness with their full Address 17 O No Yes 18 Exact Percentage of Share, Profit & Loss of each partner in the Partnership Deed must be mentioned O No 19 Self-Attested Photographs of the partners enclosed. O No Yes 20 Aadhar card and PAN card of each partner should be encolsed wih self attesed/notrised. Yes O No 21 Whether the deed of partnership registered earlier or not, produce affidavi O No 22 O No Yes 23 O No Initial cutting must be attested. Yes 24 Xerox of deed attested. O No 25 Residential proof principal place of business (firm) Yes O No All the above requirement are in order and all theprovision of Section – 58 of I.P. Act, 1932 have been applied with Hence the Firm M/S MASS INFRA TECH. ACHARYA VIHAR ,KHURDA may beregistered. Remark: All Documents are verified and found ok as per the application, you may proceed for registration

Forward

17. Once the application is forwarded by the dealing officer, it will come to respective section officer Home Page for necessary verification. Section officer can login in the "Department Login" Option in the Home Page.



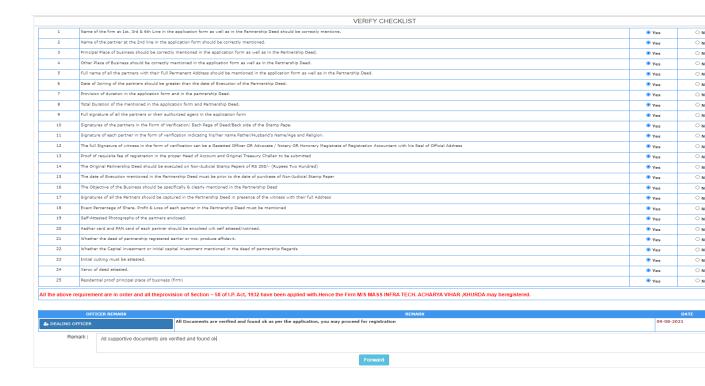
18. The Section Officer verifies the details of the application for Partnership Firm Registration application along with the payment details.



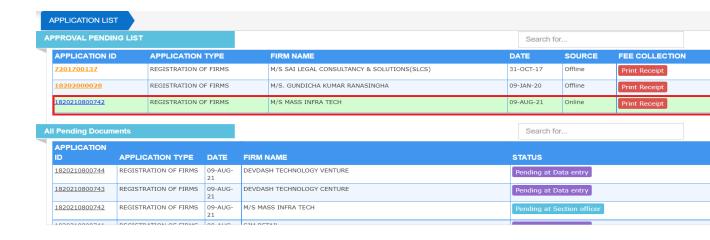


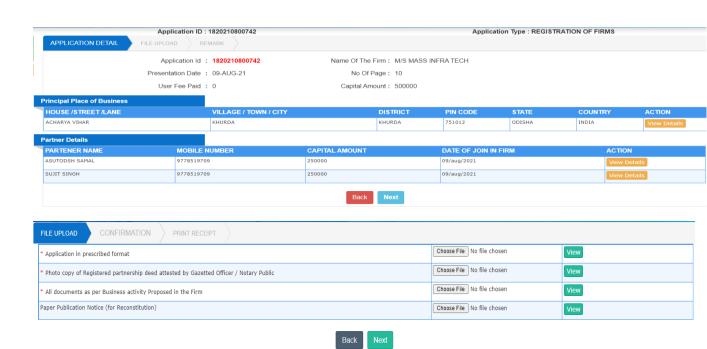


19. The respective section Officer forwards the application to the Registrar of Firm for approval of the Firm Registration. In case of any query the same shall be entered as remark and marked in the checklist provided for this purpose before forwarding to Registrar of Firm for verification and approval.

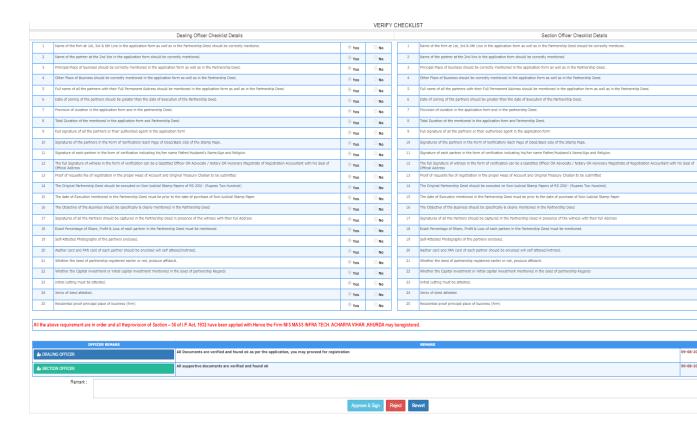


20. The respective Registrar of Firm/Approver will get the alert for the approval or in case of any query to be addressed to the applicant of the Firm Registration application in their home Page.





21. The Registrar of Firm can process the application by checking the section officer and dealing officer remark and check list. If the registrar of firm is satisfied with the checklist and remarks then he can approve the application otherwise can revert or reject the application. In case of any query to be addressed to the applicant the Registrar of Firm will revert the application for necessary re-submission.



22. In case of approval, the details will be checked by the Registrar of Firm before approval and digital signature. The Digitally signed certificate of the partnership firm can be viewed for printing and will be sent to the applicant for viewing and printing in its home page.

OFFICE OF THE INSPECTOR-GENERAL OF REGISTRATION-CUM-REGISTRAR OF FIRMS, ODISHA, CUTTACK



FORM-D

[See Rule 10(a) of Orissa Partnership Rule, 1943]
MEMORANDUM ACKNOWLEDGEMENT RECEIPT OF DOCUMENTS

The Registrar of Firms, Orissa, hereby acknowledges receipt of the motioned document/documents relating to the Firm * M/S MASS INFRA TECH and intimates that it has/they have been filed in pursuance of Indian Partnership Act, 1932

(Here enter description of document/documents)

The Firm * M/S MASS INFRA TECH has been dissolved with effect from the 10-Aug-2021 Memo. Of fees received

No 1820210800254 / Regn. , Dated, Cuttack, the 10th August 2021

Forwarded to: ASUTOSH SAMAL C/O: M/S MASS INFRA TECH AT-ACHARYA VIHAR, BHUBANESWAR, Pin - 751013, Dist - KHURDA, State - ODISHA. With reference to his/her letter No 7201900371 dated, the 09-Aug-2021

For Registrar of Firms, Odisha

